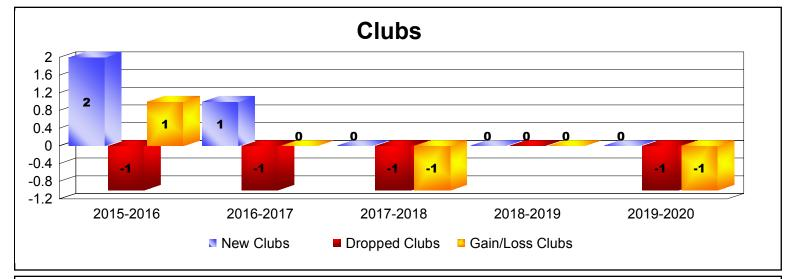
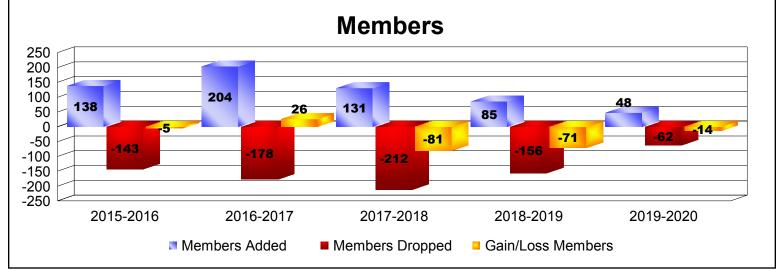
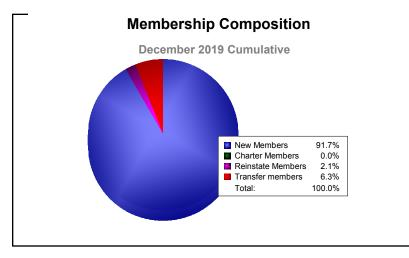
District 25 G

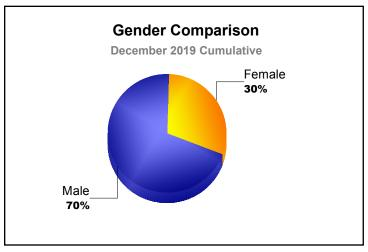
As of December 2019 Cumulative

Year	New Clubs	Dropped Clubs	Gain/ Loss Clubs	New Members	Charter Members	Reinstate Members	Transfer Members	Total Member Added	Total Members Dropped	Gain/ Loss Members
2015-2016	2	-1	1	84	47	4	3	138	-143	-5
2016-2017	1	-1	0	158	38	7	1	204	-178	26
2017-2018	0	-1	-1	123	0	6	2	131	-212	-81
2018-2019	0	0	0	65	0	4	16	85	-156	-71
2019-2020	0	-1	-1	44	0	1	3	48	-62	-14
Average	1	-1	0	95	17	4	5	121	-150	-29









MBR0065 Page 1 of 1 1/6/2020 4:31:47AM